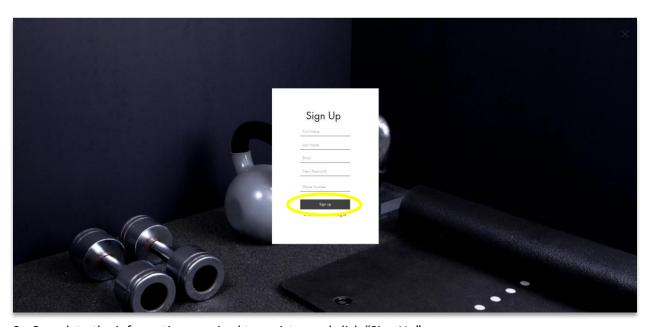


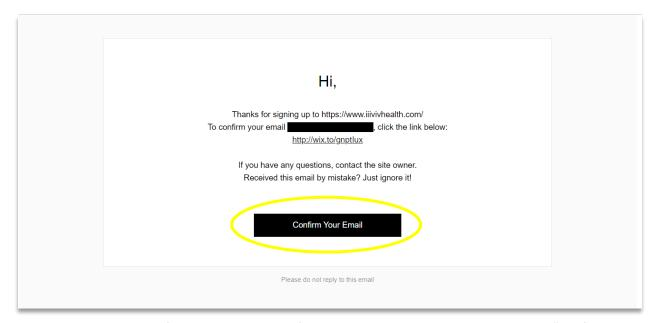
To better assist getting you started on your new healthy self, follow these quick steps. **STEP 1 - Registration:**



1. Go to www.iiivivhealth.com and click "Sign Up/Log In" (See image above).



2. Complete the information required to register and click "Sign Up".

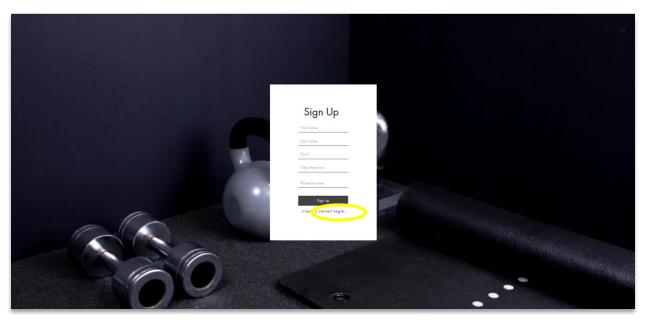


3. You will receive a confirmation email to confirm your email address is registered. Click "Confirm Your Email".

STEP 2 - Log In:



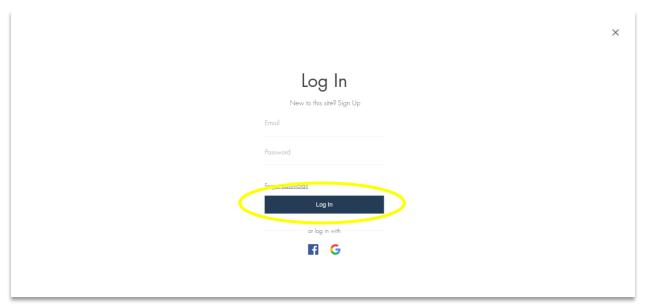
1. Click on "Sign Up/Log In".



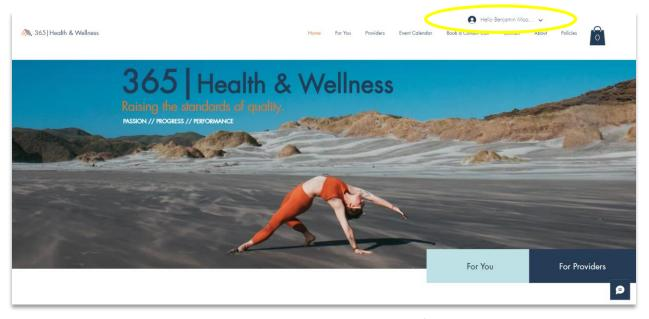
2. Click on "Log In".



3. Click on "Log in with Email".



4. Enter Email and Password and click "Log In".



5. Log In complete, you will see your name in the top right corner of the screen.

STEP 3 - Enrollment

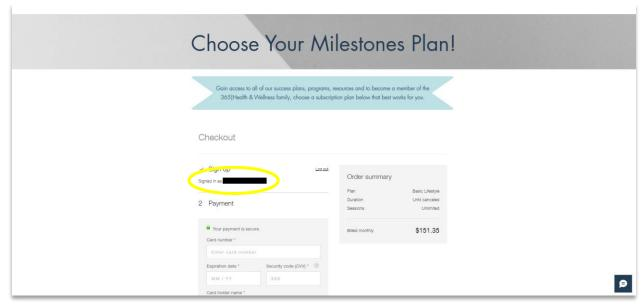


1. With your curser, select "For You" and click on the "Milestones" drop down option.

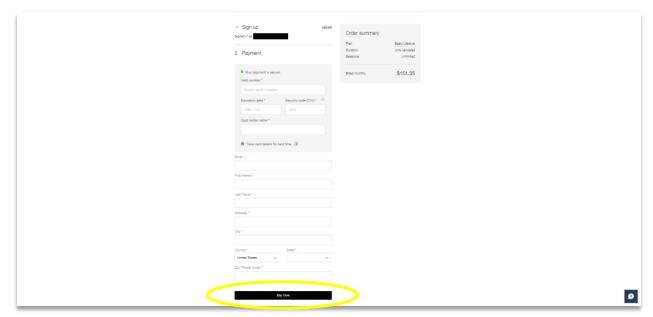


2. Click "Select" on the plan that closest aligns with your goals.

***Our example uses the Basic Lifestyle Solutions program option and is our best recommended plan.



3. Confirm your email address is properly listed at the top of the registry.



4. Complete the account information required and click "Buy Now".

CONGRATULATIONS!!

You will receive a confirmation email to confirm your enrollment and that your benefits have begun.